

# **Tompkins County**

# **COOPERATIVE EXTENSION**

2018 Budget Presentation


#### County Law 224

\* "support and maintenance of county extension service associations and the work thereof, ... and for any other purposes which the board of supervisors shall deem proper ...."

A set of tools in the county government's toolbox

## 2016 Impacts

The Impacts of County Appropriation Through Cooperative Extension (2015)															
Program		Savings t Savings in Budget <sup>1</sup>	o County Add1 Tax Revenue s	Outside Grants (in dollars)	Size of Sector (annual sales or product value in \$)	ty Econom # of Jobs	Quality of Life	# of Partici- pants <sup>2</sup>	# of Volun- teers	Local Hours of Volun- teers <sup>3</sup>	# of Partner S	Local Buy-In In-kind Contrib's from Iocal bus/org's <sup>4</sup>	1 Workstu dy Students	Work- study FTEs <sup>5</sup>	
Agriculture & Environment															
Ag Plan Implementation		45 k <sup>2</sup>		45000	60 million <sup>2</sup>	1200	Open Space	240	55	449	9	\$10,800	2	0.5	
Ag Econ Development		35 k	25 k	170000	60 million <sup>2</sup>	1200		185	15	150	10	\$10,300	1	0.25	
Ag Awareness Education				6000	60 million <sup>2</sup>	1200	Farmland Preservation	1410	143	575	45	\$6,700	1	0.25	
Commercial Ag			10 k <sup>12</sup>	155000	60 million <sup>2</sup>	1200	Economy	3595	12	220	259	\$5,485			
Local Food/Agritourism			25 k <sup>13</sup>	35000	20 million <sup>3</sup>	300	Local Bus, Farm Viability	3990	30	325	48	\$6,000	2	0.5	
Home/Comm1 Horticulture			5 k <sup>14</sup>	12000	6 million <sup>4</sup>	400	Beautification	5860	50	1503	62	\$6,500	1	0.25	
Compost		2k 3					Waste Reduction	6902	95	1989	16	\$2,000			
Environment/Green Building			∧ <sup>15</sup>	70000	36 million <sup>5</sup>	200	Erw & Water Quality	9577	101	1950	121	\$18,100	6	1.6	
Way2Go Transportation Ed.			A 16	220000	65 million			6030	20	760	38	\$3,250	- 4	1.25	
Community Beautification		15 k	$3  k^{-17}$	85000	59 million <sup>6</sup>		Tourism, Comm. Pride	3507	49	2801	45	\$19,050	1	0.25	
Ithaca Children's Garden			A 18	80000			Community Resource	6809	303	2563	20	\$12,000	- 4	1	
Family & Community Well-Being							Child Safety, Parenting								
Parenting Ed, Family Visits		80 k <sup>4</sup>		45000			Skills, Family	680	14	240	41	\$10,100	2	0.5	
Comm. Support for Families				69000			Reunification & Strength	607	13	175	20	\$9,050	3	0.5	
Community Development		4.2 k <sup>5</sup>		94000			Comm Strength, Diversity	12201	105	1501	61	\$48,000	5	1	
Financial Management		1 k <sup>6</sup>		25000	195 million7		Hhd Fin Mmt, Stress Red	46	3	31	12				
Energy: Efficiency & Renewable			^ <sup>19</sup>	375000	72 million <sup>8</sup>	800	Home & Env benefits	6608	143	1090	57	\$32,765	5	1.25	
Consumer Ed				10000			Reduce health risks	909	9	177	17	\$600			
Food Safety					84 million9	1000	Food quality, safety	430	3	44	12		1	0.25	
NutritionEd/Food Access		6.5 k <sup>7</sup>		330000		Improve	d Dietary Quality; Leaders	7609	75	901	165	\$147,000	3	1.5	
4-H Youth Development					15 million <sup>10</sup>			2600							
4-H Clubs/Teen Leaders		30 k <sup>8</sup>					Youth with life skills,	315	290	26,701	91	\$6,000	- 4	1.25	
Primitive Pursuits		10 k <sup>9</sup>		630000			leadership, health gains	1601	34	640	27	\$22,500	2	0.5	
Urban Outreach & OURS		60 k <sup>10</sup>		13500			Increased youth opp's,	94	110	7710	13	\$33,300	6	1.5	
Rural Youth Services		110 k <sup>11</sup>		150000			risk red., school perf.	1301	51	1679	24	\$36,750	1	0.25	
Youth Markets						6	Youth Work Experience	9	6	144	7		2	0.5	1
Governance/Admin									93	1021			5	1.25	
Totals		398.7 k	68 k	2,619,500				83,115	1822	55,339	1,220	\$446,250	61	16.1	



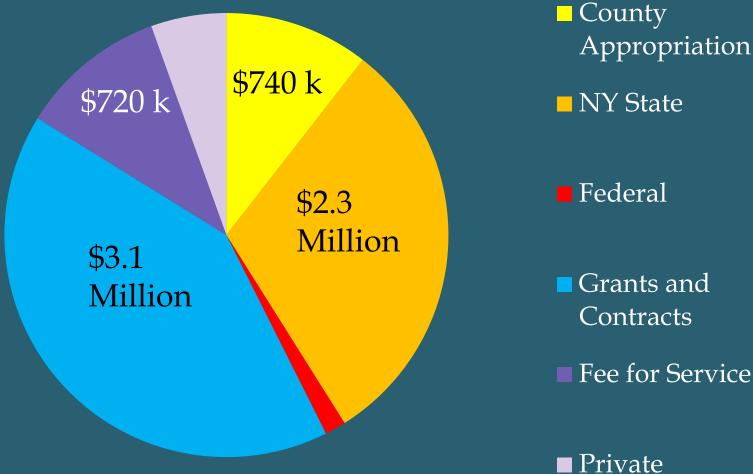
Program Highlights Cornell Cooperative Extension of Tompkins County

**Programmatic Impact** 

#### **Impact Table:** (15<sup>th</sup> year)

- 66,000 participants;
- 1,700 volunteers (>50,000 hours);
- 60 student interns; >100 youth employed;
- 1,200 partners; \$400,000 in in-kind support;
- \$421,000 in savings and added revenue to the county budget (net cost to county: \$281,000)

## **CCETC Budget Revenue**



Over 150 different revenue streams

Grants and Contracts Fee for Service

■ Private Contributions

## **Efficiency of Operations**

	2003	2010	2016
Cost to County per FTE of Program Staff	17,435	12,800	8,100
Program Staff to Admin. Staff Ratio ( in FTEs)	4:1	8:1	8.5: 1
Leveraging County \$	1: 3.3	1: 6.3	1:9.4

## **Major Influences**

Tipping point on Reduction in Administrative Support

Reduction in the number of senior program staff from 5 to 4

Continuing devolution of administrative functions from State to Local

## **Recommended Budget**

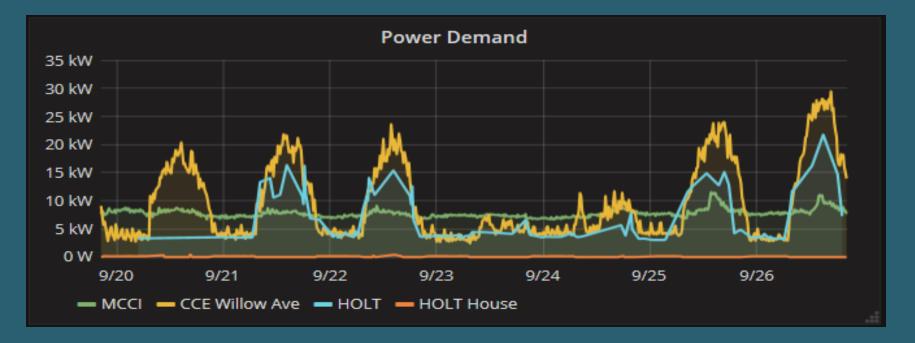
	2017 Modified	2018 Recommended	\$ Change	% Change
Expenditures	\$739,957	\$744,946	\$4,989	0.67%
Net Local	\$739,957	\$744,946	\$4,989	0.67%

#### Over-Target Requests Supported by the Recommended Budget

Page #	OTR #	Priority	Req. OTR	Req. Source	Rec. OTR	Rec. Source	Purpose
5-6	13	3	\$13,000	One-Time	\$13,000	One-Time	Program Assistance for Youth Development and Family and Community
5-7	14	4	\$14,200	One-Time	\$14,200	One-Time	Managing and Leveraging Interns
5-7	15	5	\$40,000	One-Time	\$40,000	One-Time	Funding for Energy Monitoring in County Buildings

OTR 13 & 14: Short-term investments to expand programming and develop new resources for key issues in the county

## Real time energy monitoring



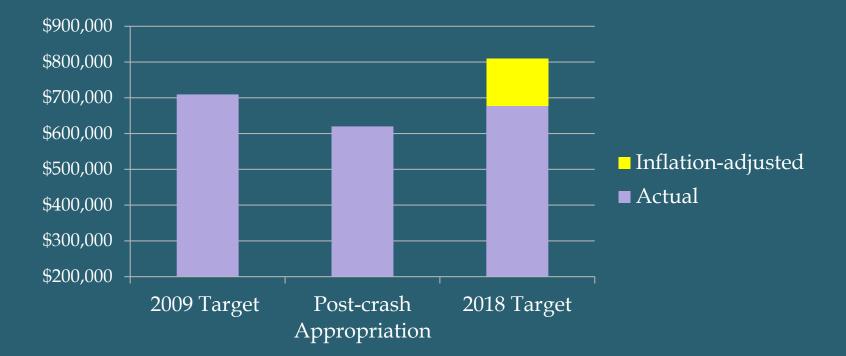
- Results with 4 buildings: 10-20% reduction in costs
- Just 5% savings for county would total over \$30k/yr
- Potential to expand to all municipal/commercial buildings in the county (millions of \$/year)

### Over-Target Requests NOT Supported by the Recommended Budget

Page #	OTR #	Priority	Req. OTR	Req. Source	Rec. OTR	Rec. Source	Purpose
5-6	11	1	\$30,000	One-Time	\$0	One-Time	Operations Manager
5-6	11	1	\$30,000	Target	\$0	Target	Position
5-6	12	2	\$16,000	Target	\$0	Target	Restoration of Agric Leader Position to Full-Time

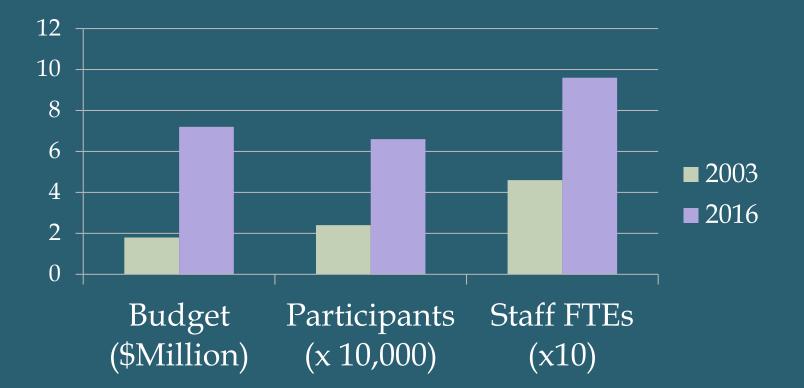
Agriculture Leader position was reduced to 75% FTE with cut in county appropriation after the financial crash.

#### County Target Funding 2009--2018



Total request for target funding for both OTRs is ~1/3 of inflation adjustment

#### Revenues, Participants, Staff 2003-2016



# **Questions?**