The 2019 Recommended Budget

September 4, 2018

The Bottom Line

Stable growth in revenues

- Sales tax
- Tax base

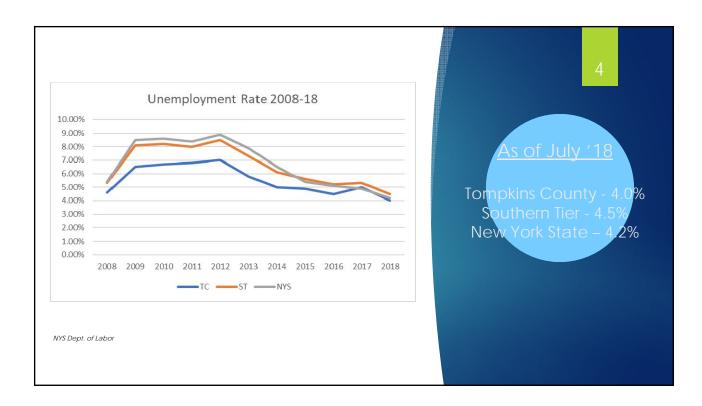
Continuation of current and new priorities

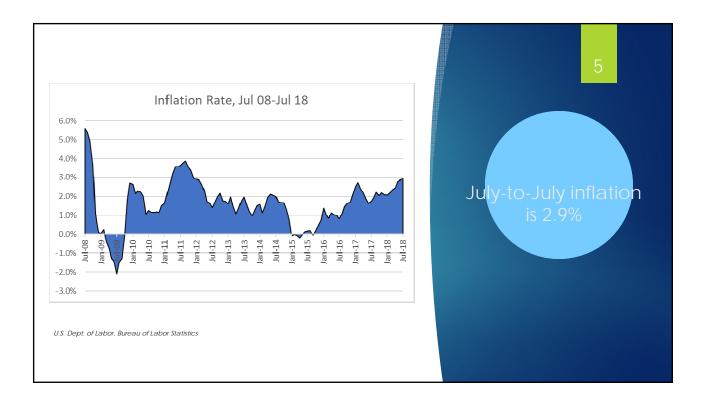
- Performance measurement
- Workplace Climate Survey
- ATI's/Jail population reduction
- ✤ Housing

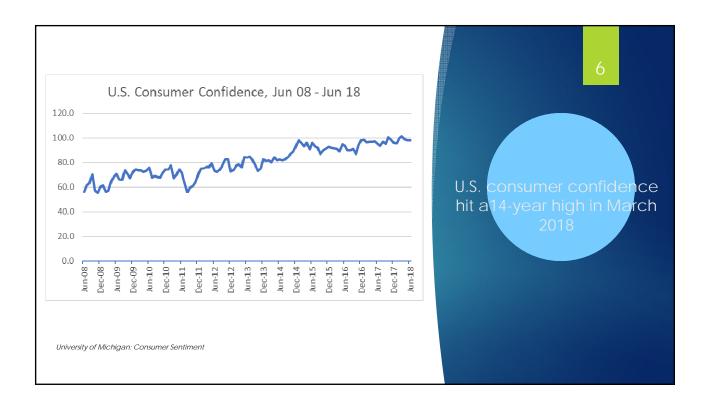
Levy up 1.43%

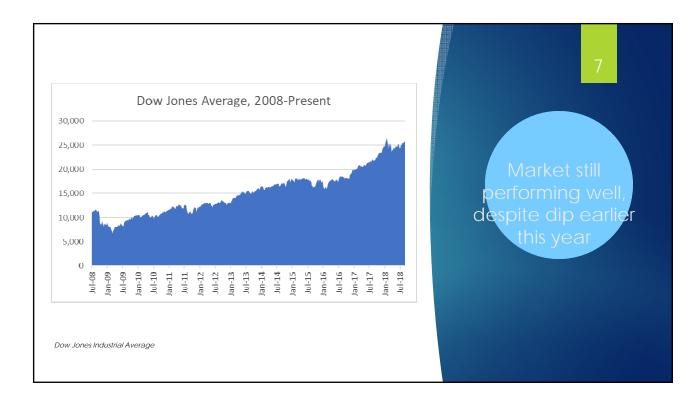
- Rate down for 5th consecutive year
- \$3 increase of solid waste fee
- \$15 impact for average home owner

Economic & Fiscal Indicators (Factors Affecting the Economy)



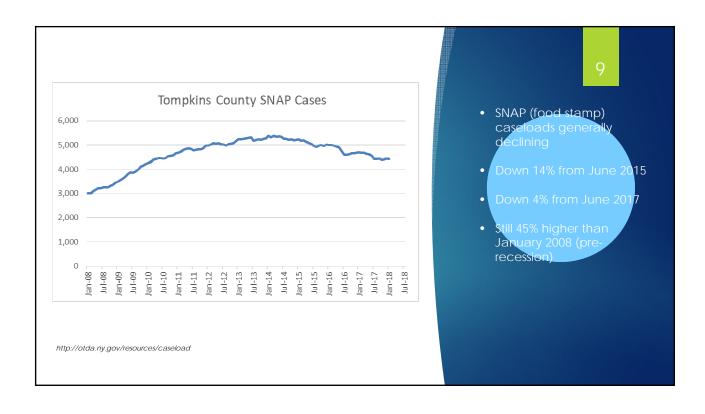


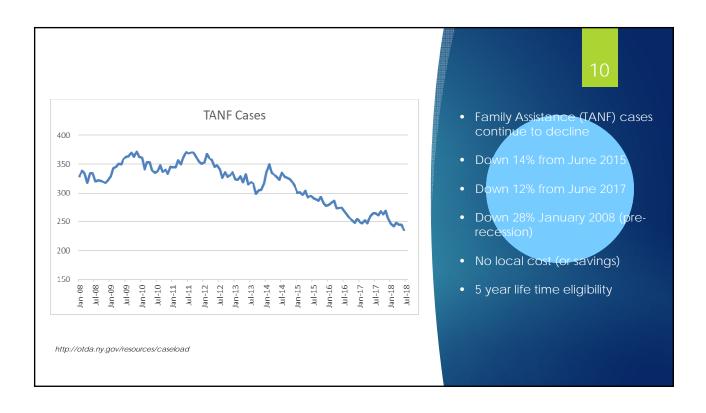


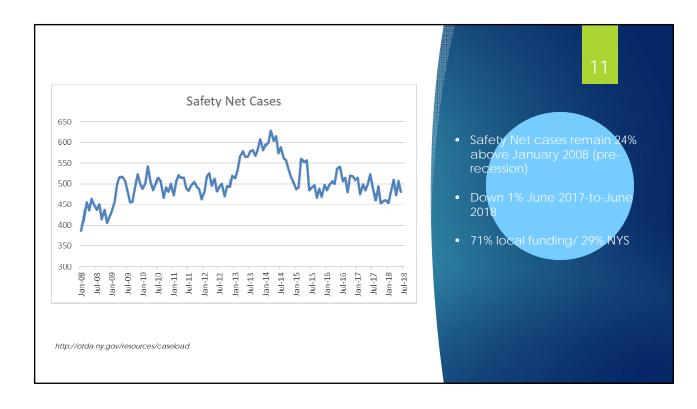


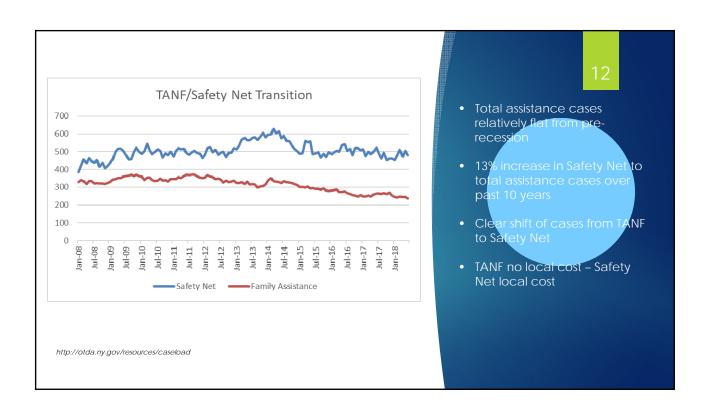
Economic & Fiscal Indicators

(Programmatic Indicators of Need)







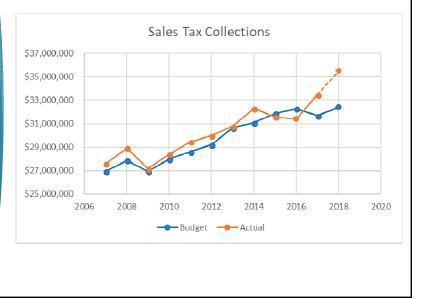






Sales Tax Projections

Assumes 2018 finishes strong @ 6% growth over 2017



Sales Tax Projections

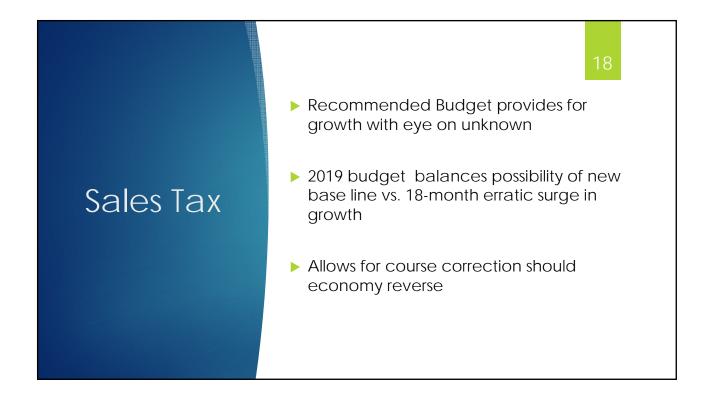
- 2019 Recommended Budget includes 5.44% over prior year
- 2019-2022 experiences the average annual growth of 2.0%
- Annual budget growth for 2020-2022 would be 5.0%, 4% and 3% respectively

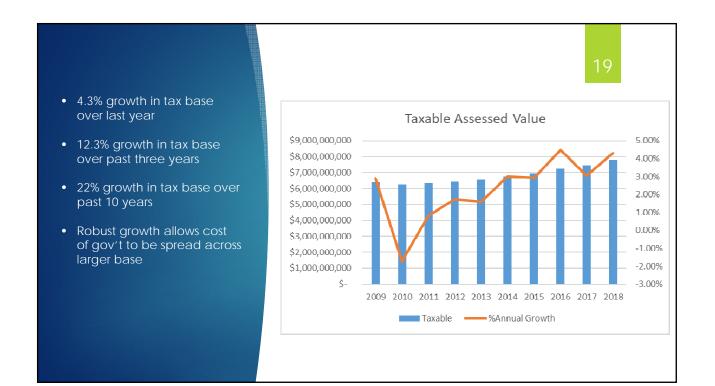


Sales Tax Projections

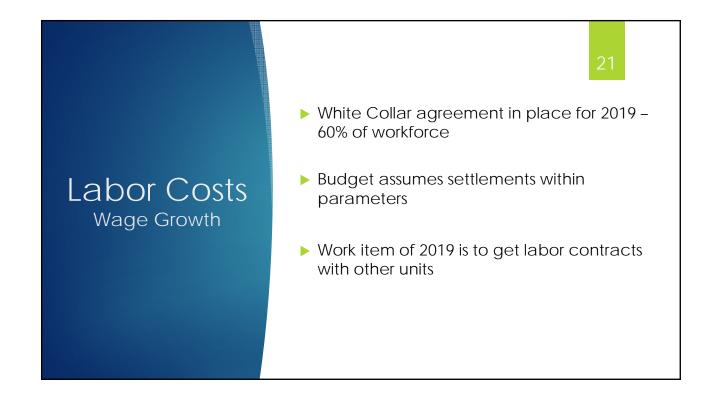
- 2019 Recommended Budget includes 5.44% over prior year
- 2019-2022 experiences economic down turn 2019 - 0% 2020 - (2.0%) 2021 - 0% 2022 - 2.0%
- Annual budget growth for 2020-2022 would be 1%, 0% and 1% respectively

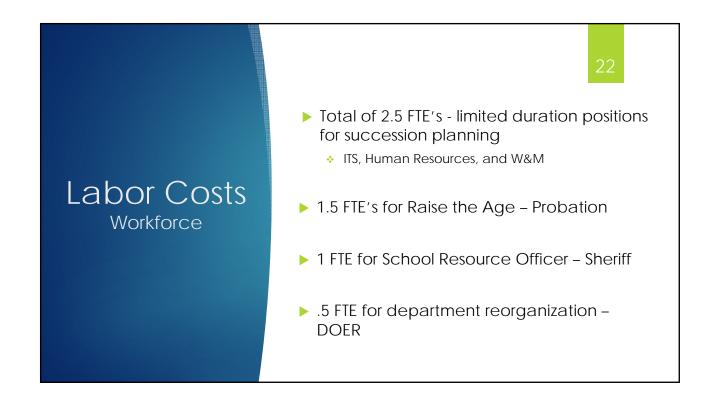


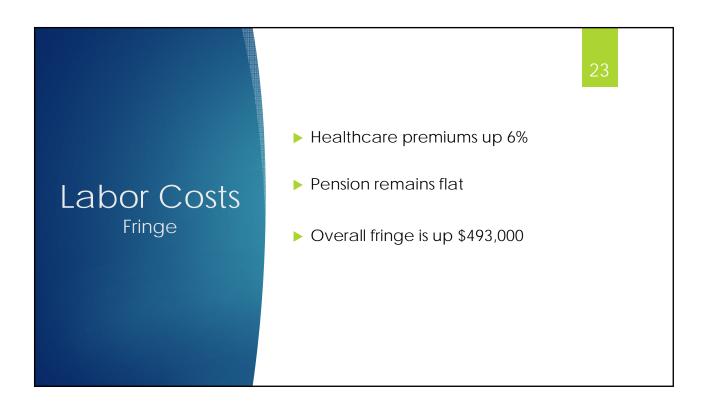






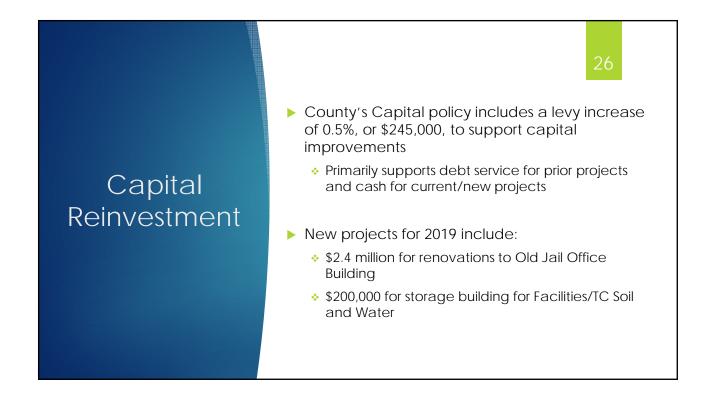






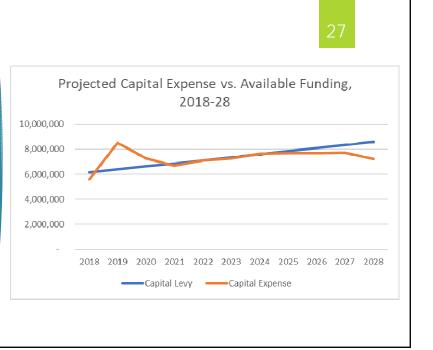


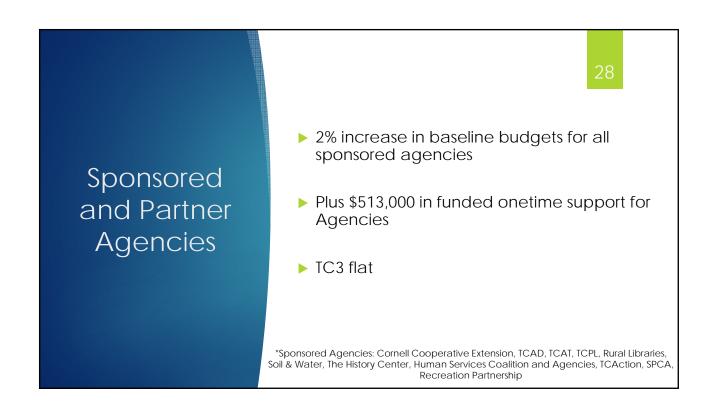




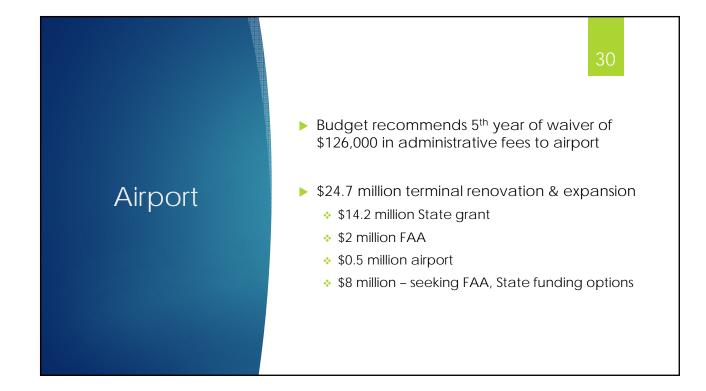


- Not considered TCAT facilities, TC3 capital plan
- 2019 uses additional reserves for Old Jail renovations
- County Capital Improvement Plan review in 2019











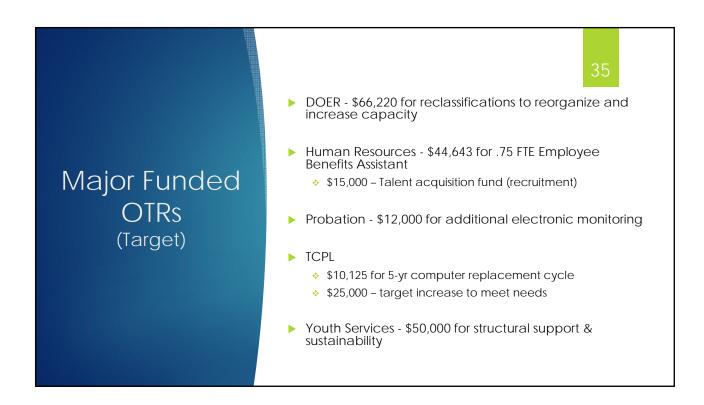
- Recycling revenue has been a downward trend with the exception of 2017.
- 2019 budget reflects the expense for countywide recycling collection which increased by \$500,000 under the new 10-year contract in 2018.
- Change in recycling revenues & contractual expenses over past two years accounts for a net budget impact of almost \$1 million.



- An annual fee increase of \$3 per unit from \$55 to \$58 to close the gap.
- Budget and programming need to be evaluated for 2020 in order to avoid another, possibly larger fee increase in 2020.







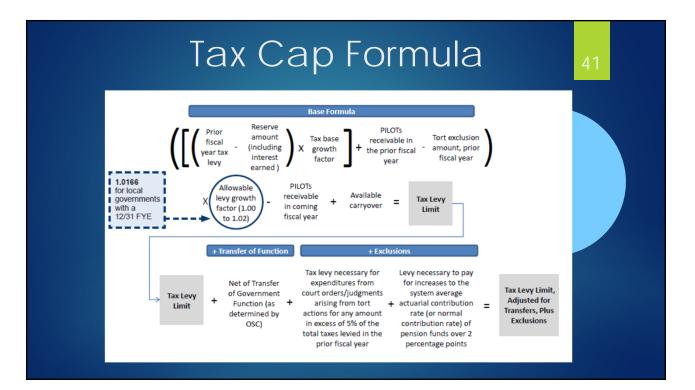


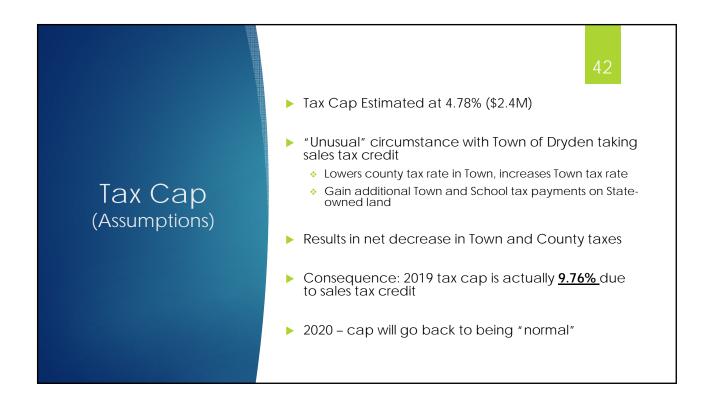


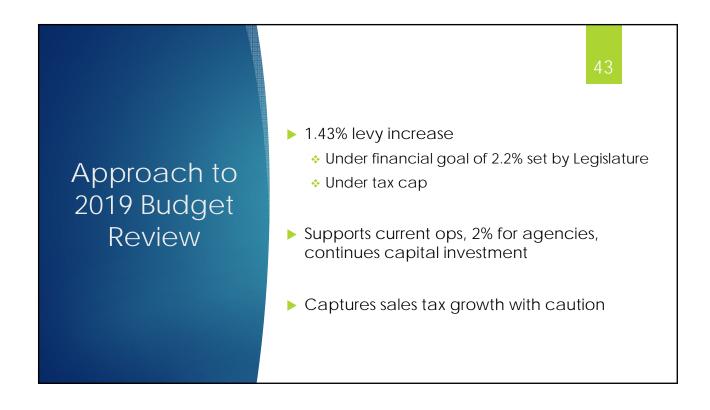


Over Target Requests 39			
Requested	<u>Total</u> \$2.37 mil.	<u>Reserves</u> \$1.88 mil.	<u>Levy</u> \$.48 mil.
Recommended	<u>\$2.32 mil.</u>	<u>\$2.01 mil.</u>	<u>\$.31 mil.</u>
Difference	-\$.05 mil.	\$.13 mil.	-\$.17 mil.









		44
	2019	\$186.5
	2018	<u>\$181.8</u>
Total Budget (Millions)	\$ Change	\$ 4.7
(% Change	2.57%

		45	
	2019	\$89.9	
	2018	<u>\$88.1</u>	
Local Budget (Millions)	\$ Change	\$ 1.8	
· · ·	% Change	2.05%	

		4	6
	2019	\$49.8	
	2018	<u>\$49.1</u>	
Tax Levy (Millions)	\$ Change	\$.70	
``´´	% Change	1.43%	

			47
	2019	\$6.39	
	2018	<u>\$6.58</u>	
Tax Rate (Millions)	\$ Change	(\$.18)	
``´´	% Change	(2.76%)	

	48
	2019 \$1,183
	2018 <u>\$1,171</u>
Average Tax Bill	\$ Change \$12
(\$185,000 median in 2019, \$178,000 in 2018)	% Change 1.1%
	Solid Waste Fee \$3
	Impact on homeowner: \$15

49

The 2019 Recommended Budget

Tompkins County, NY www.TompkinsCountyny.gov