# Tompkins County Area Development

Investment Presentation to

Tompkins County Council of Governments

September 22, 2011



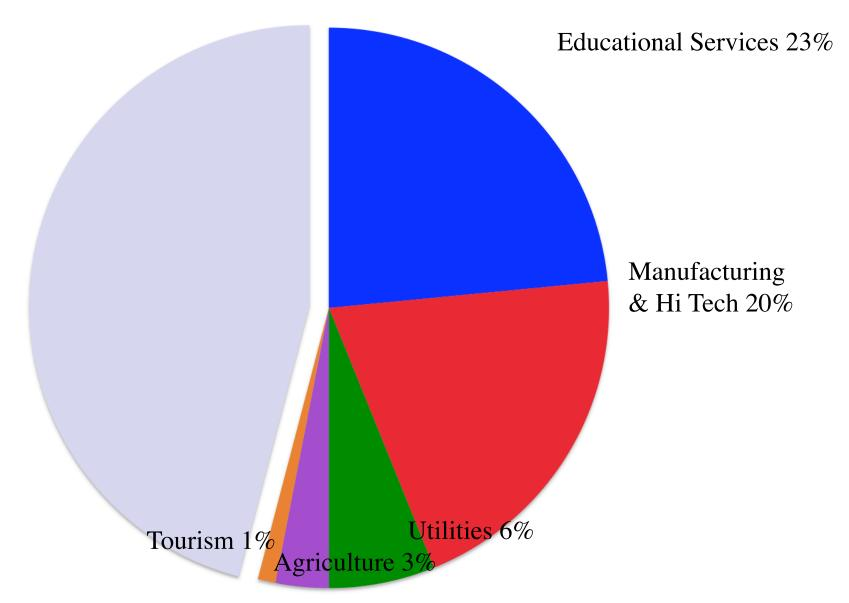
Business creation, expansion & attraction

### **TCAD Overview**

- History
- Board
- Mission



## Size of Sectors by Value of Goods and Services Produced Local Sectors 47% Export Sectors 53% (\$4.3 Billion)



### **Economic Development That Works**

- Economic Development Planning
  - Workforce Strategy
  - ED Strategy
  - Water/Sewer Infrastructure Study
- Direct Services
  - IDA/TCDC
  - Revolving Loan Fund
  - Empire Zones
- Relationships



### IDA (1993 to 2009)

Projects 91

Jobs Created 3,000

New Capital Investment \$538,000,000

Average Non-Managerial Wage \$19.00

Property Taxes Paid \$27,776,000



### **Empire Zone (2006 to 2009)**

Businesses 43

Jobs Created 229

New Capital Investment

\$78,106,000

Average Wage

\$18.89 **TCAD** 

### **RLF (1989 to 2010)**

Loans 52

\$ Loaned \$1.8 Million


Jobs Created 841

#### Default Rate

- 11% of loans
- 3% of amount loaned



### How TCAD Is Funded



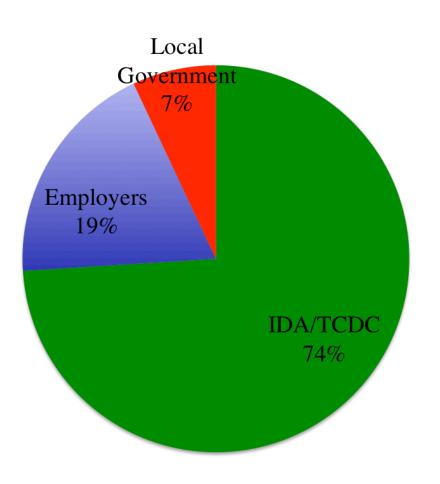


### **Investment Model**



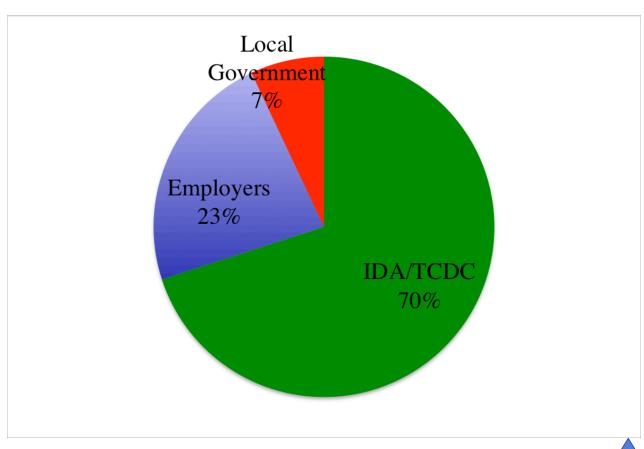


### **Investment Reality**





### 2012-2014 Investment Campaign





### **Investment Model**





"An investment in TCAD is an investment in the community—its businesses and families."

Greg Hartz
President, Tompkins Trust Company



Business creation, expansion & attraction